


PRESSURE SWITCHES PRESSURE DIFFERENCE SWITCHES VACUUM SWITCHES

From 1.5 mbar to 600 bar

FC Low DP High Proof Pressure Difference Switches CATALOGU





: +91-(0) 20-24393577 / 24393877 Telefax: +91-(0) 20-24393577 / 25460486 Email : pressure@vsnl.com

Website : http://www.orion-instruments.com

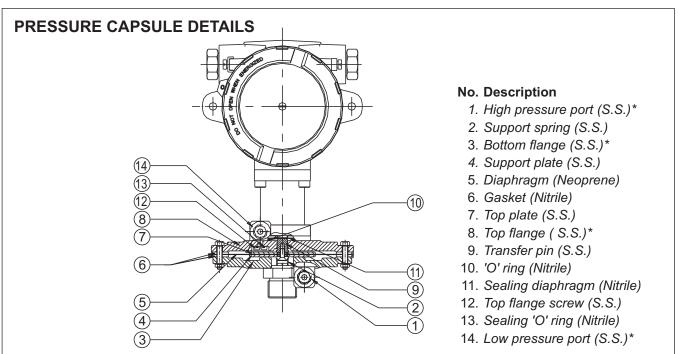
BULLETIN NO.: KA131025

FC LOW DP HIGH PROOF PRESSURE DIFFERENCE SWITCHES

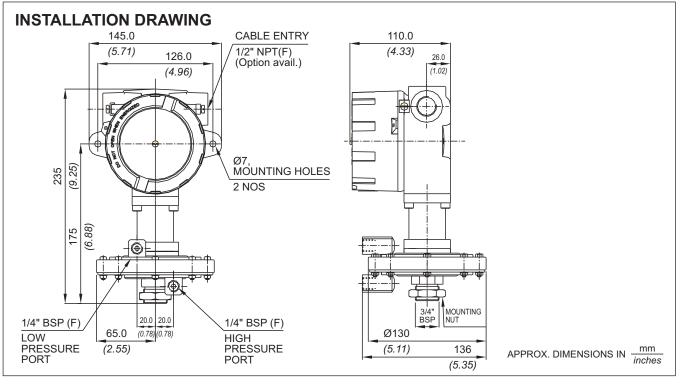




*Presure ports are brazed with flange



Note : wetted parts are mentioned in italics.



BULLETIN NO. : KA131025

LOW DP HIGH PROOF PRESSURE DIFFERENCE SWITCHES

RANGE SELECTION TABLE

| Range Code | Range mbar <i>("wc)</i> | Differential* mbar (" wc) Approximate Maximum | Maximum Working Pressure bar <i>(psi)</i> | |
|------------|-----------------------------------|---|---|--|
| | | for "A1" microswitch | | |
| N02 | 1.5 - 15 | 3 | 20 | |
| | (0.602 - 6.02) | (1.204) | (290.076) | |
| N03 | 5 - 25 | 5 | 20 | |
| | (2.007 - 10.037) | (2.007) | (290.076) | |
| N05 | 10 - 50 | 5 | 20 | |
| | (4.015 - 20.073) | (2.007) | (290.076) | |
| N10 | 10 - 100 | 10 | 20 | |
| | (4.015 - 40.146) | <i>(4.015)</i> | (290.076) | |
| N15 | 10 - 150 | 10 | 20 | |
| | (4.015 - 60.22) | <i>(4.015)</i> | (290.076) | |
| N25 | N25 20 - 250 (8.03 - 100.36) | | 20 (290.076) | |
| N35 | N35 50 - 350 (20.073 - 140.51) | | 20 (290.076) | |

*Minimum differential increases with setpoint (Graphs available on request) * Note :

Microswitches A2 through A9 can be supplied in some ranges and differentials will vary with microswitch used. Please contact sales office for details. Please check availability of adjustable differential with sales office.

HOW TO ORDER FLAMEPROOF LOW DP HIGH PROOF PRESSURE DIFFERENCE SWITCHES

| Group 1 | Group 2 | Group 3 | Group 4 | Group 5 | Group 6 | Group 7 | Group 8 |
|---|---------|--|--|---|---|--|--|
| Non standard allocation | Model | Cable Entry Size | Switch Type | Range Code (values in mbar) | Microswitch Type | Pressure Port Material / Size | Diaphragm |
| Reserved for non-standard options not covered in catalogue. Will be given by manufacturer, only after agreement of supply details with customer. | 1 | 1 = $\frac{1}{2}$ " NPT threads 2 = $\frac{3}{4}$ " NPT threads 3 = M20 X 1.5 threads 4 = Grey CI head $\frac{1}{2}$ " NPT threads 5 = Grey CI head $\frac{3}{4}$ " NPT threads 6 = Grey CI head M20x1.5 7 = SS $\frac{1}{2}$ " NPT threads 8 = SS $\frac{3}{4}$ " NPT threads 9 = SS head M20x1.5 threads | D1 = pressure difference switch, fixed differential without scale D2 = pressure difference switch, fixed differential with scale in mbar D3 = pressure difference switch, fixed differential with scale in "Wc | N02 = (1.5 - 15) N03 = (5 - 25) N05 = (10 - 50) N10 = (10 - 100) N15 = (10 - 150) N25 = (20 - 250) N35 = (50 - 350) | A1= General purpose microswitch rated at 15 A; 250 VAC *A2 = Hermetically sealed for corrosive environments *A3 = gold plated contacts for low voltage applications *A4 = DPDT configuration *A5 = for high DC ratings *A7 = 2SPDT switching elements *A9 = General purpose microswitch rated at 5 A; 250 VAC * Please refer note under Range Selection Table | S1 = SS316 / ¼" BSP(F) S2 = SS316 / ¼" NPT(F) N1 = Monel / ¼" BSP(F) N2 = Monel / ¼" NPT(F) | 0 = Neoprene 1 = Teflon *4 = Monel *Please contact Sales Office |

eg. Flameproof switch for gas group, with 1/2" NPT cable entry in aluminium housing as 1SPDT pressure switch, fixed differential without scale, having 5 mbar to 25 mbar pressure range, with 15 Amp. microswitch, SS316 pressure housing with 1/4" BSP port size & neoprene diaphragm shall be specified by

| Group 1 | Group 2 | Group 3 | Group 4 | Group 5 | Group 6 | Group 7 | Group 8 |
|---------|---------|---------|---------|---------|---------|---------|---------|
| | FC | 1 | D1 | N03 | A1 | S1 | 0 |

Please specify full model number to avoid ambiguity.

WARRANTY :

Our products are warranted against defect in specified material and workmanship under specified normal service conditions for 12 months after being placed in service but not more than 18 months from the date of shipment, provided such items are returned free to our works at PUNE.

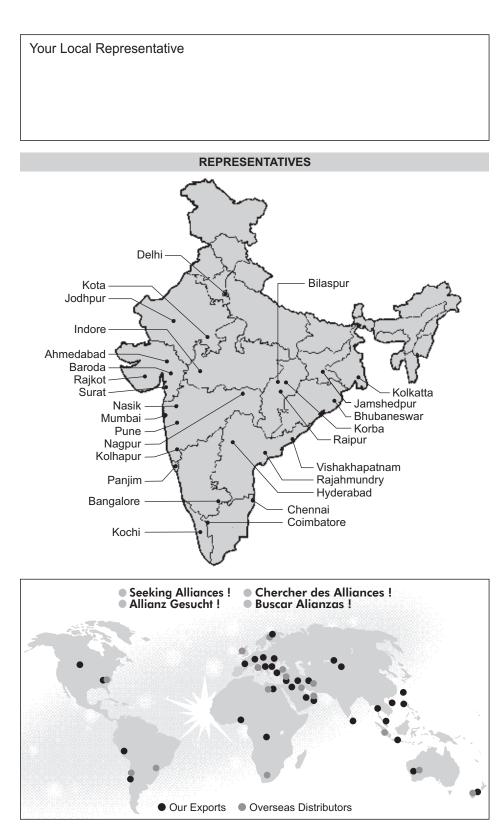
Company's liability in respect of defective parts is limited to making good by replacement, or repair defects, to be determined by the company. This is, provided the purchaser has given immediate written notice upon discovery of such defects, but within the time specified above. The replaced / repaired parts will be supplied exworks.

The company will be relieved of it's obligation if any arbitrary attempt to rectify has been undertaken by purchaser/user. This warranty does not cover normal wear and tear and damage due to corrosion or erosion.

The company's liability is limited to making good the part or parts which are defective and excludes any and every other obligation for loss or damage, direct or consequential.

The foregoing is in lieu of all other expressed and implied warranties(except of title), including those of merchantability and fitness for a particular purpose.

Although we provide application assistance, either through our literature or personally, it is the responsibility of the customer to determine the suitability of the product in the application. Customer's interpretation and implementation of application suggestions and recommendation by Kaustubha Udyog, general or specific, transmitted verbally or in writing, published or unpublished, is strictly at the buyer's own risk.



Note: As efforts are made constantly to improve both design and method of manufacture, the apparatus supplied may differ in detail from illustration and data printed. Please check the specifications while ordering

Kaustubha Udyog (Orion Instruments)

Registered Office :

7, Parichaya Society, 1000/6D, Navi Peth, Pune 411 030 INDIA Tel.: +91-(0) 20-24532124 / 24531053 Telefax: +91-(0) 20-25460486 / 24532124 Marketing Office :

S. No. 36/1/1, Sinhgad Road, Vadgaon Khurd, Pune 411 041 INDIA Tel.: +91-(0) 20-24393877 Telefax : +91-(0) 20-24393577 / 25460486



Email : pressure@vsnl.com / info@orion-instruments.com Website : www.orion-instruments.com