


PRESSURE SWITCHES PRESSURE DIFFERENCE SWITCHES VACUUM SWITCHES

From 1.5 mbar to 600 bar

MD Low Range High Proof Pressure Switches

CATALOGUE



Certificate No.: FM72815



Kaustubha Udyog AN ISO9001:2008 COMPANY

S. No. 36/1/1, Sinhgad Road, Vadgaon Khurd, Near Lokmat Press, Pune 411 041 INDIA Tel. : +91-(0) 20-24393577 / 24393877 Telefax: +91-(0) 20-24393577 / 25460486

Email: pressure@vsnl.com

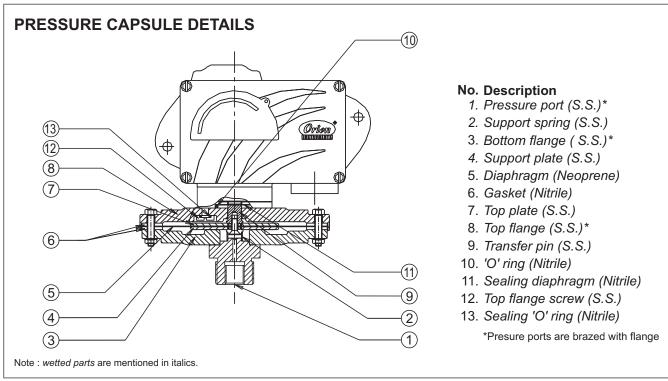
Website: http://www.orion-instruments.com

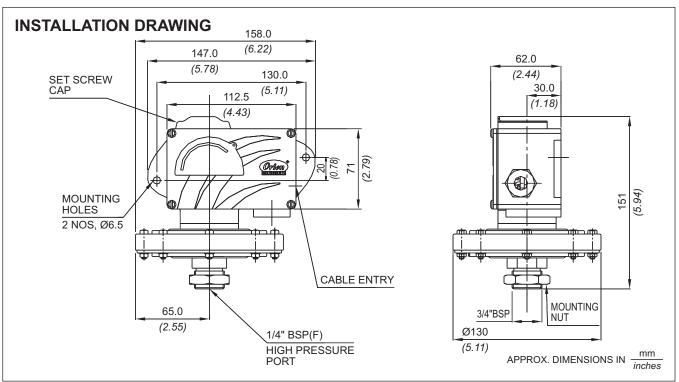
BULLETIN NO.: KA131216

LOW RANGE HIGH PROOF PRESSURE SWITCHES









LOW RANGE HIGH PROOF PRESSURE SWITCHES | | |



RANGE SELECTION TABLE

Range Code	Range mbar <i>("wc)</i>	Differential* mbar (" wc) Approximate Maximum for "A1" microswitch	Maximum Working Pressure bar <i>(psi)</i>	
N02	1.5 - 15	3	20	
	(0.602 - 6.02)	(1.204)	(290.076)	
N03	5 - 25	5	20	
	(2.007 - 10.037)	(2.007)	(290.076)	
N05	10 - 50	5	20	
	(4.015 - 20.073)	(2.007)	(290.076)	
N10	10 - 100	10	20	
	(4.015 - 40.146)	<i>(4.015)</i>	(290.076)	
N15	10 - 150	10	20	
	(4.015 - 60.22)	<i>(4.015)</i>	(290.076)	
N25	20 - 250	15	20	
	(8.03 - 100.36)	<i>(4.015)</i>	(290.076)	
N35	50 - 350	35	20	
	(20.073 - 140.51)	(14.05)	(290.076)	

^{*}Minimum differential increases with setpoint (Graphs available on request)

Microswitches A2 through A9 can be supplied in some ranges and differentials will vary with microswitch used. Please contact sales office for details. Please check availability of adjustable differential with sales office.

HOW TO ORDER INDUSTRIAL LOW RANGE HIGH PROOF PRESSURE SWITCHES

Group 1	Group 2	Group 3	Group 4	Group 5	Group 6	Group 7	Group 8
Non standard allocation	Model	Cable Entry Size	Switch Type	Range Code (values in mbar)	Microswitch Type	Pressure Port Material / Size	Diaphragm
Reserved for non-standard options not covered in catalogue. Will be given by manufacturer, only after agreement of supply details with customer.	MD = Industrial pressure switch with diecast Aluminium enclosure to IP66 as per IS2147	1 = ½" NPT threads 2 = ¾" NPT threads 3 = M20 X 1.5 threads	PF1 = pressure switch, fixed differential without scale PF2 = pressure switch, fixed differential with scale in mbar PF3 = pressure switch, fixed differential with scale in "Wc PA1 = pressure switch, adjustable differential without scale PA2 = pressure switch, adjustable differential with scale in mbar PA3 = pressure switch, adjustable differential with scale in mbar PA3 = pressure switch, adjustable differential with scale in "Wc	N02 = (1.5 - 15) N03 = (5 - 25) N05 = (10 - 50) N10 = (10 - 100) N15 = (10 - 150) N25 = (20 - 250) N35 = (50 - 350)	A1= General purpose microswitch rated at 15 A; 250 VAC *A2 = Hermetically sealed for corrosive environments *A3 = gold plated contacts for low voltage applications *A4 = DPDT configuration *A5 = for high DC ratings *A7 = 2SPDT switching elements *A9 = General purpose microswitch rated at 5 A; 250 VAC * Please refer note under Range Selection Table	\$1 = \$S316 / 1/4" BSP(F) \$2 = \$S316 / 1/4" NPT(F) M1 = M.S. powdwer coated/ 1/4" BSP(F) M2 = M.S. powdwer coated/ 1/4" NPT(F)	0 = Neoprene 1 = Teflon 2 = SS316L

eg. A low range high proof pressure switch, with 1/2" NPT cable entry in aluminium housing as 1SPDT pressure switch, fixed differential without scale, having 5 mbar to 25 mbar pressure range, with 15 Amp. microswitch, \$S316 pressure housing with 1/2" BSP port size & neoprene diaphragm shall be specified by

Group 1	Group 2	Group 3	Group 4	Group 5	Group 6	Group 7	Group 8
	MD	1	PF1	N03	A1	S1	0

Please specify full model number to avoid ambiguity.

^{*} Note :

WARRANTY:

Our products are warranted against defect in specified material and workmanship under specified normal service conditions for 12 months after being placed in service but not more than 18 months from the date of shipment, provided such items are returned free to our works at PUNE.

Company's liability in respect of defective parts is limited to making good by replacement, or repair defects, to be determined by the company. This is, provided the purchaser has given immediate written notice upon discovery of such defects, but within the time specified above. The replaced / repaired parts will be supplied exworks.

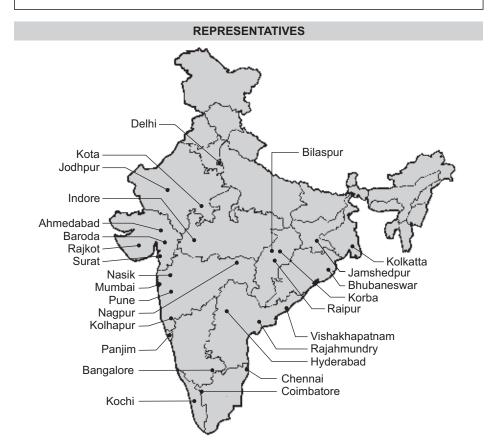
The company will be relieved of it's obligation if any arbitrary attempt to rectify has been undertaken by purchaser/user. This warranty does not cover normal wear and tear and damage due to corrosion or erosion.

The company's liability is limited to making good the part or parts which are defective and excludes any and every other obligation for loss or damage, direct or consequential.

The foregoing is in lieu of all other expressed and implied warranties (except of title), in cluding those of merchantability and fitness for a particular purpose.

Although we provide application assistance, either through our literature or personally, it is the responsibilty of the customer to determine the suitability of the product in the application. Customer's interpretation and implementation of application suggestions and recommendation by Kaustubha Udyog, general or specific, transmitted verbally or in writing, published or unpublished, is strictly at the buyer's own risk.

Your Local Representative





Note: As efforts are made constantly to improve both design and method of manufacture, the apparatus supplied may differ in detail from illustration and data printed. Please check the specifications while ordering

Kaustubha Udyog (Orion Instruments)

Registered Office:

7, Parichaya Society, 1000/6D, Navi Peth, Pune 411 030 INDIA

Tel.: +91-(0) 20-24532124 / 24531053 Telefax: +91-(0) 20-25460486 / 24532124 Marketing Office :

S. No. 36/1/1, Sinhgad Road, Vadgaon Khurd, Pune 411 041 INDIA

Tel.: +91-(0) 20-24393877

Telefax: +91-(0) 20-24393577 / 25460486

Certificate No.: FM72815

BSI

BSI

ISO 9001:2008

Email: pressure@vsnl.com / info@orion-instruments.com Website: www.orion-instruments.com